



# Cycle 5 Proposal Submission Statistics

Joint ALMA Observatory May 18, 2017







#### Number of Submitted Proposals and Time Requested

		Time requested (hours)				
	Number	12-m	7-m	Total Power		
All proposals	1664	16,347	11,406	7645		
ACA standalone	62	-	2229	1094		
Large Programs	23	2337	2358	1529		
Polarization*	101	811	-	-		
Solar	36	161	161	161		
Target of Opportunity	23	175	97	114		
VLBI (3mm)	5	49	-	-		
VLBI (1mm)	10	100	-	-		

\*Excludes VLBI Proposals





# Subscription Rates: 12-m Array

	All	Chile	East Asia	Europe	North America	Other
Time requested (hours)	16,347	975	3778	6384	4886	324
Offered	4000	400	900	1350	1350	see note
Subscription	4.1	2.4	4.2	4.7	3.6	N/A

Note: All regions contribute observing time for proposals from PIs who are not affiliated with any of the ALMA regions.





# Subscription Rates: 7-m Array

	All	Chile	East Asia	Europe	North America	Other
Time requested (hours)	11,406	591	3013	4106	3454	242
Offered	3000	300	675	1012	1012	see note
Subscription	3.8	2.0	4.5	4.1	3.4	N/A

Note: All regions contribute observing time for proposals from PIs who are not affiliated with any of the ALMA regions.





# Subscription Rates: Total Power Array

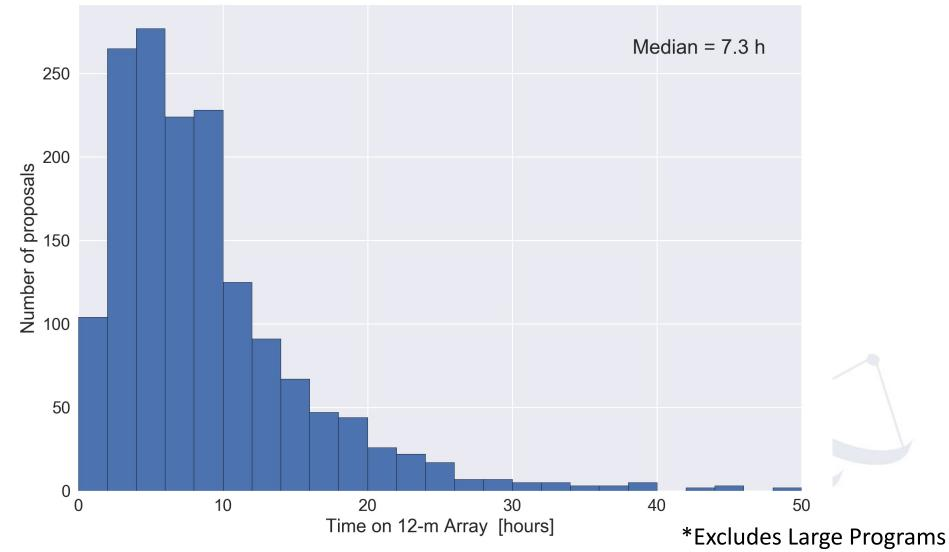
	All	Chile	East Asia	Europe	North America	Other
Time requested (hours)	7645	307	2939	2391	1966	42
Offered	3000	300	675	1012	1012	see note
Subscription	2.5	1.0	4.4	2.4	1.9	N/A

Note: All regions contribute observing time for proposals from PIs who are not affiliated with any of the ALMA regions.





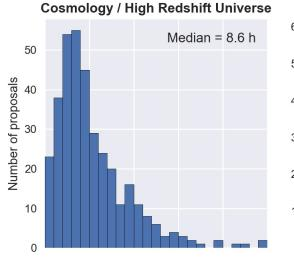
### Requested 12-m Array Time per Proposal\*



Atacama Large Millimeter/submillimeter Array In search of our Cosmic Origins

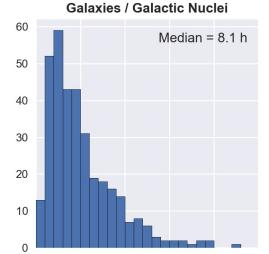


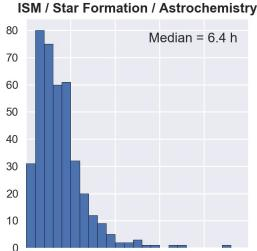
# Requested 12-m Array Time by category\*

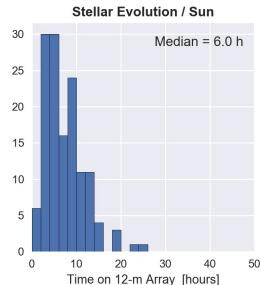


Time on 12-m Array [hours]

Disks / Exoplanets / Solar System









#### \*Excludes Large Programs





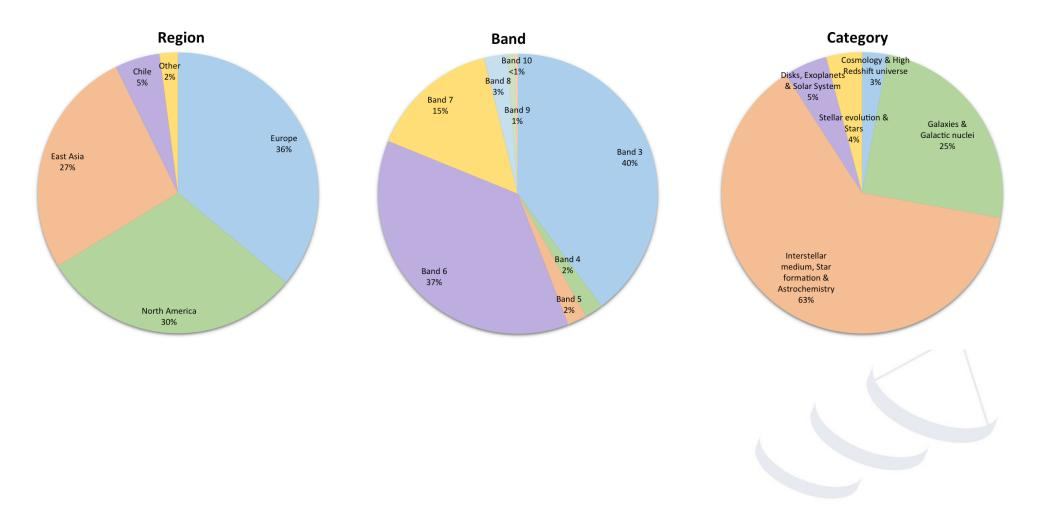
# Requested Time on 12-m Array







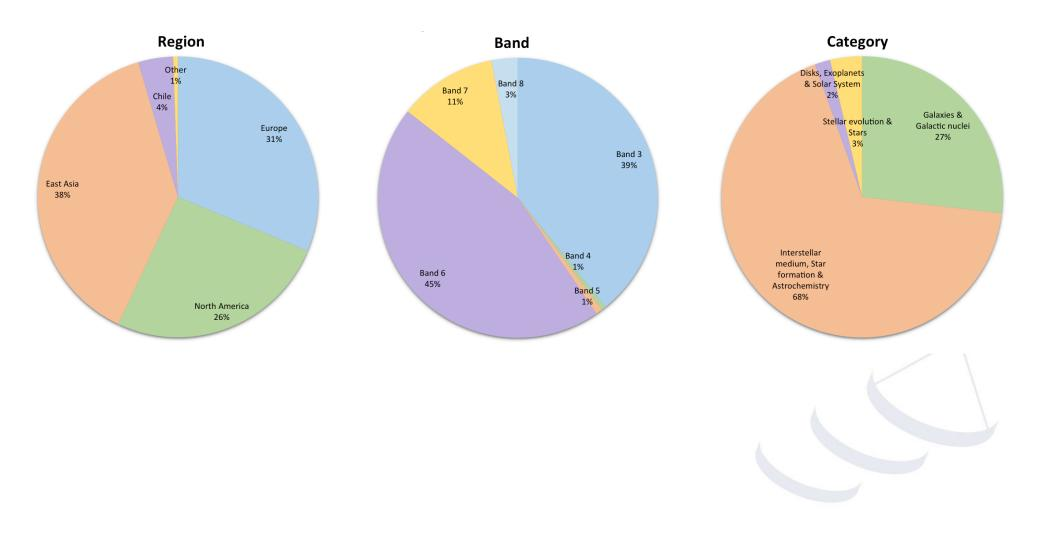
#### Requested Time on 7-m Array







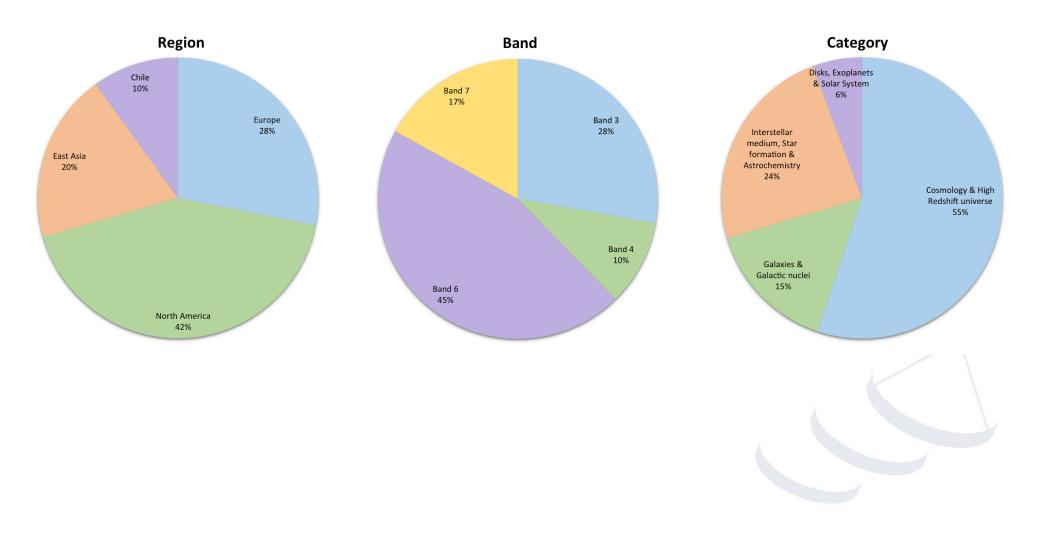
# Requested Time on Total Power Array







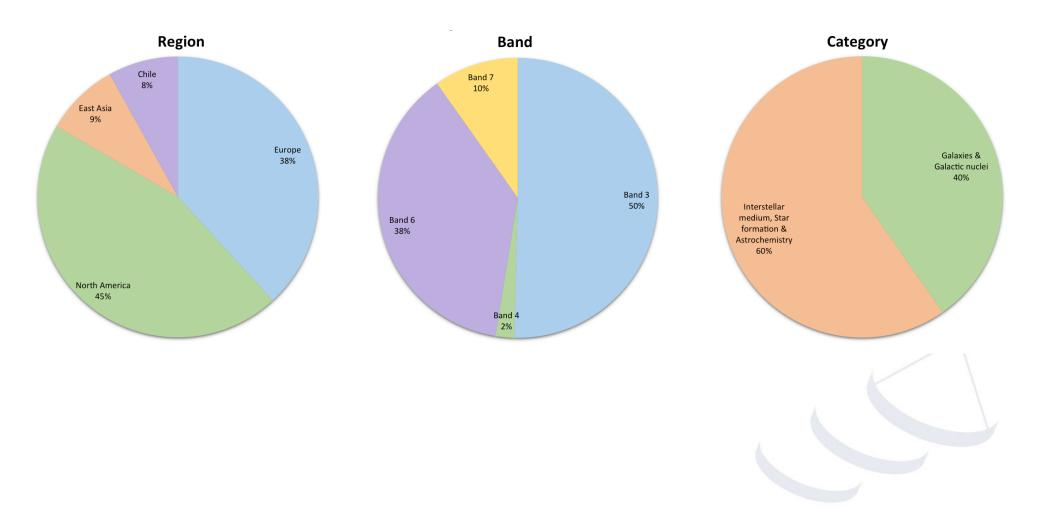
#### Requested Time on 12-m Array for Large Programs







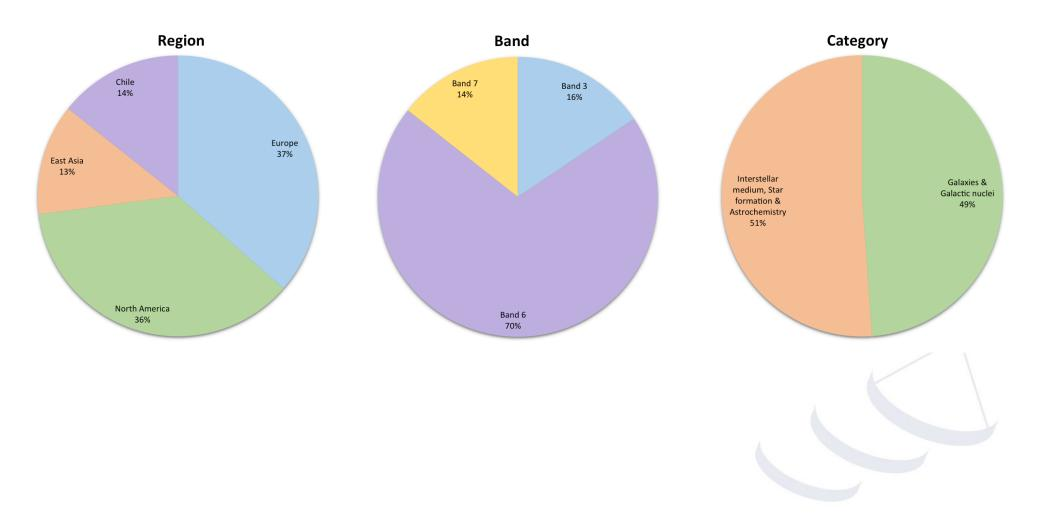
#### Requested Time on 7-m Array for Large Programs







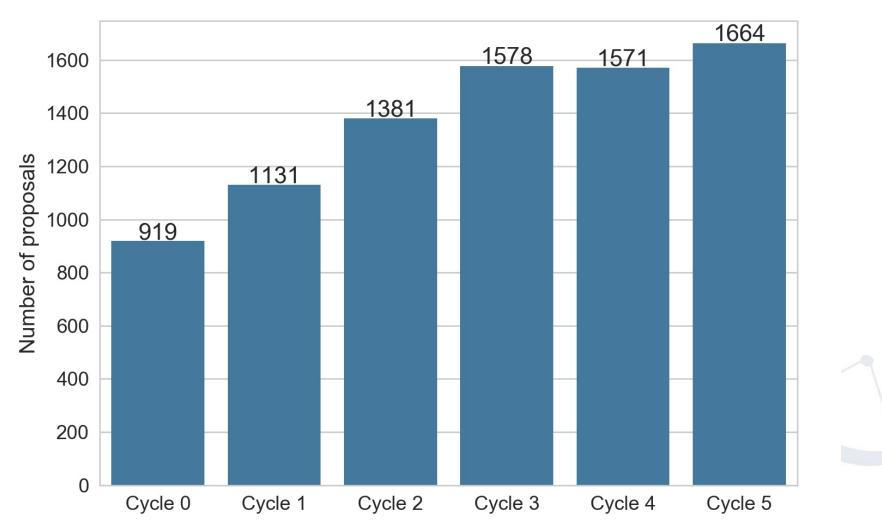
#### **Requested Time on Total Power Array for Large Programs**







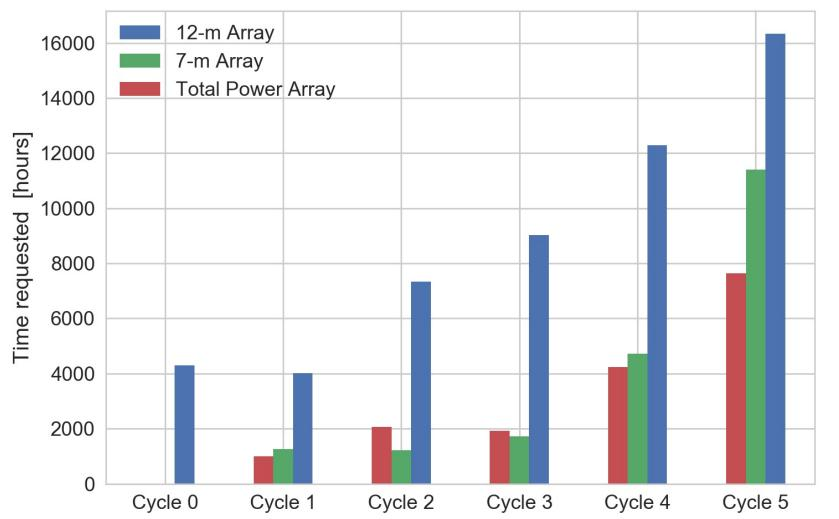
### Number of Proposals Submitted by Cycle







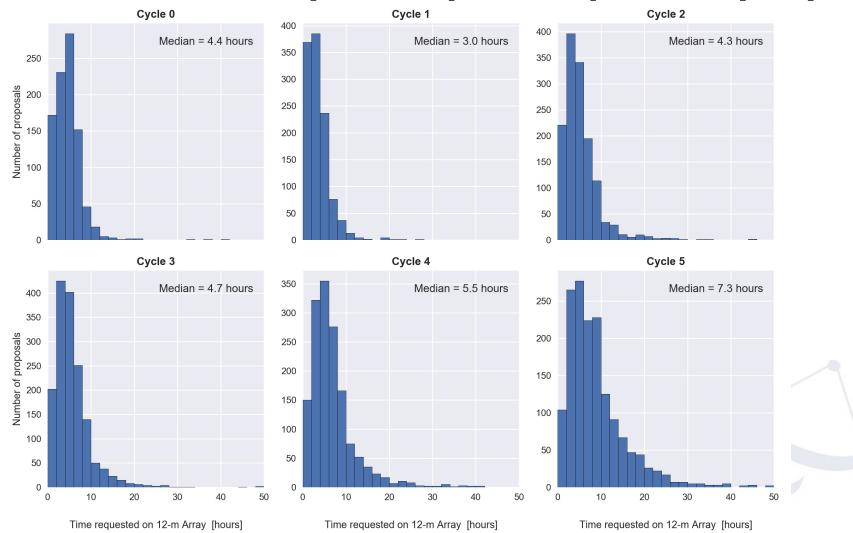
### Number of Hours Requested by Cycle







#### Requested 12-m Array Time per Proposal by Cycle\*



<sup>\*</sup>Excludes Large Programs